

FRONT ELEVATION - A VERSION

**BENSON XL** 

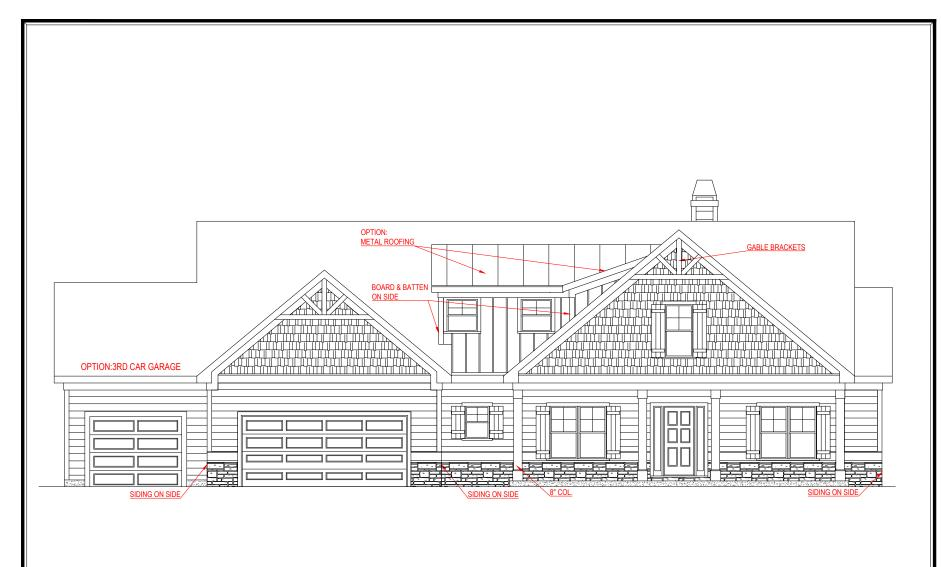
FRONT ENTRY VERSION



"THE DRAWING(S) ON THIS PAGE ARE A GRAPHICAL REPRESENTATION ONLY. PLEASE CONSULT YOUR AGENT FOR SPECIFIC INFORMATION REPARAINING THIS FLOOR PLAN. THE DESIGN OF THE FLOOR PLAN REPRESENTED IS SUBJECT TO CHANGE WITHOUT MOTICE.

## SQUARE FOOTAGE:

FIRST FLOOR: 2,362 SQ. FT. SECOND FLOOR: 615 SQ. FT. TOTAL: 2,977 SQ. FT.



FRONT ELEVATION - B VERSION

**BENSON XL** 

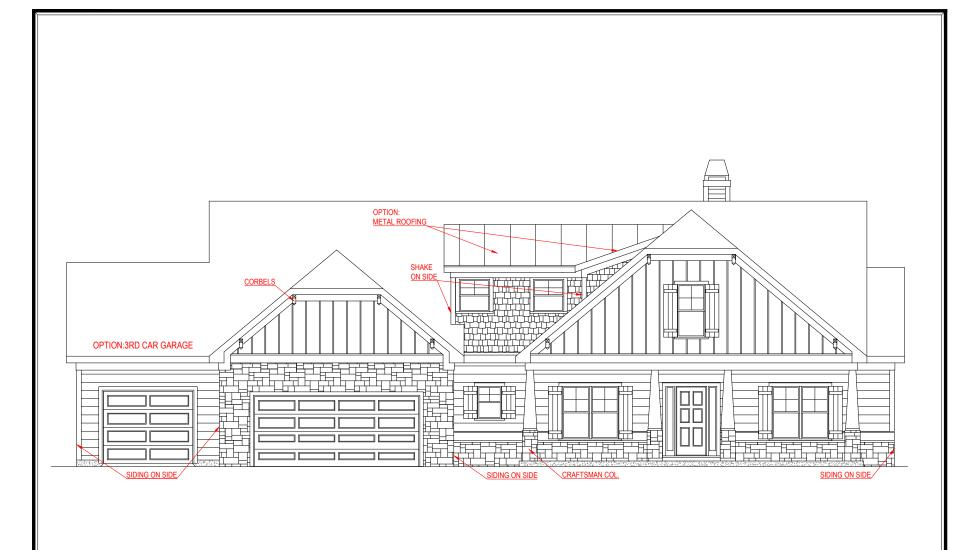
FRONT ENTRY VERSION



THE DRAWING(S) ON THIS PAGE ARE A GRAPHICAL REPRESENTATION ONLY. PLEASE CONSULT YOUR AGENT FOR SPECIFIC INFORMATION REPRESENTED IS SUBJECT TO CHANGE WITHOUT WOTHER.

#### SQUARE FOOTAGE:

FIRST FLOOR: 2,362 SQ. FT. SECOND FLOOR: 615 SQ. FT. TOTAL: 2,977 SQ. FT.



FRONT ELEVATION - C VERSION

**BENSON XL** 

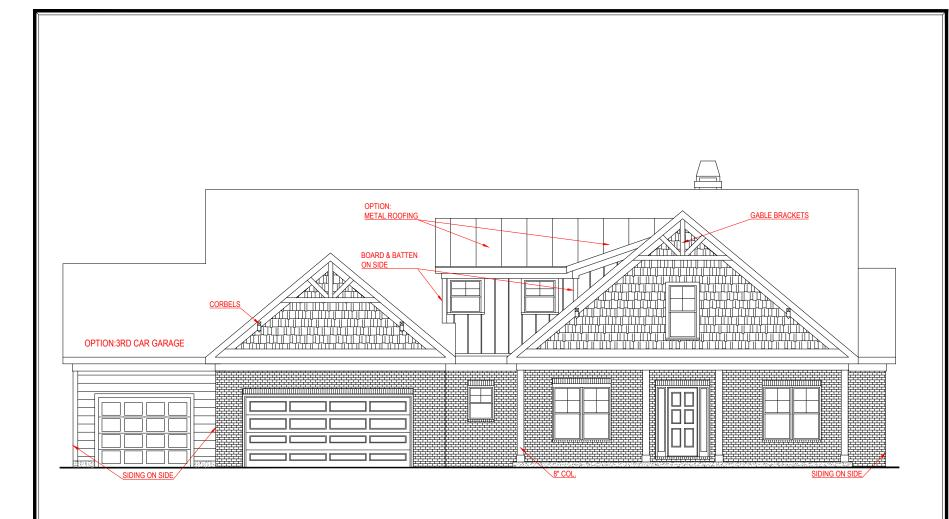
FRONT ENTRY VERSION



'THE DRAWING(S) ON THIS PAGE ARE A GRAPHICAL REPRESENTATION ONLY. PLEASE CONSULT YOUR AGENT FOR SPECIFIC INFORMATION REGARDING THIS FLOOR PLAN. THE DESIGN OF THE FLOOR PLAN REPRESENTED IS SUBJECT TO CHANGE WITHOUT NOTICE.

SQUARE FOOTAGE: FIRST FLOOR: 2,362 SQ. FT. SECOND FLOOR: 615 SQ. FT. TOTAL:

2,977 SQ. FT.



FRONT ELEVATION - D VERSION

**BENSON XL** 

FRONT ENTRY VERSION

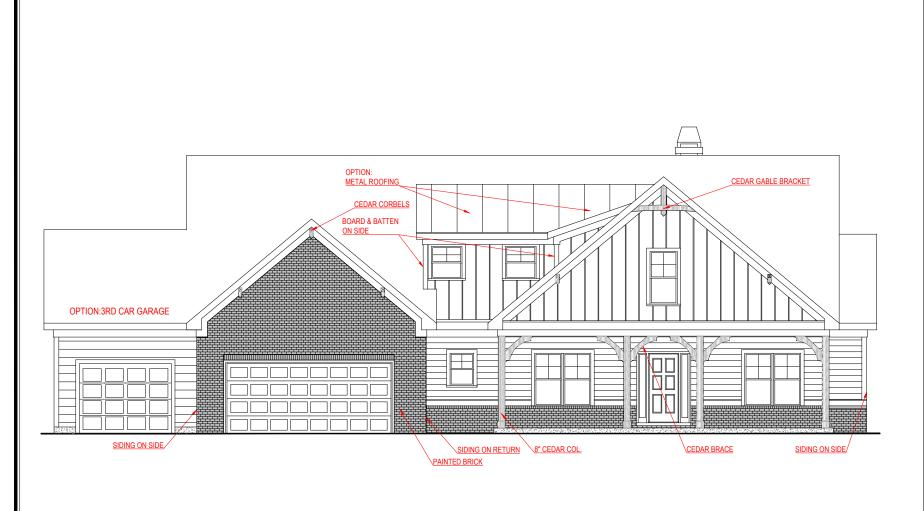


'THE DRAWING(S) ON THIS PAGE ARE A GRAPHICAL REPRESENTATION ONLY. PLEASE CONSULT YOUR AGENT FOR SPECIFIC INFORMATION REGARDING THIS FLOOR PLAN. THE DESIGN OF THE FLOOR PLAN REPRESENTED IS SUBJECT TO CHANGE WITHOUT NOTICE.

#### SQUARE FOOTAGE:

FIRST FLOOR: 2,362 SQ. FT. SECOND FLOOR: 615 SQ. FT.

TOTAL: 2,977 SQ. FT.



### FRONT ELEVATION - F VERSION

**BENSON XL** 

FRONT ENTRY VERSION

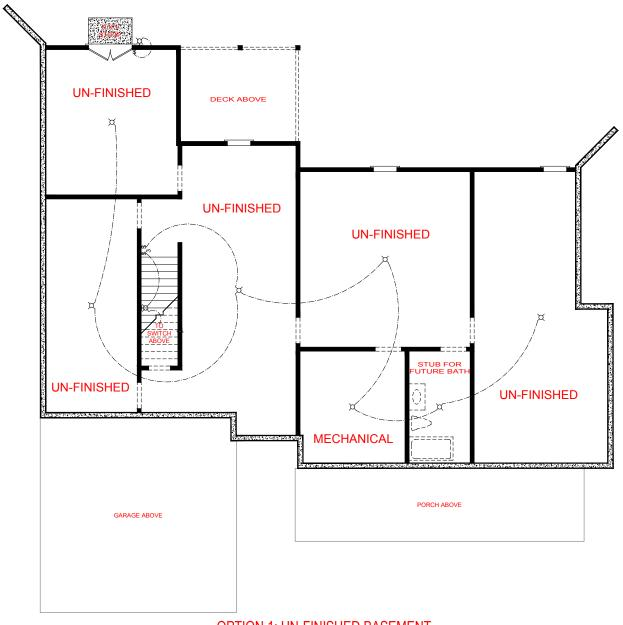


"THE DRAWING(S) ON THIS PAGE ARE A GRAPHICAL REPRESENTATION ONLY. PLEASE CONSULT YOUR AGENT FOR SPECIFIC INFORMATION REGARDING THIS FLOOR PLAN. THE DESIGN OF THE FLOOR PLAN REPRESENTED IS SUBJECT TO CHANGE WITHOUT MOTICE.

### SQUARE FOOTAGE:

FIRST FLOOR: 2,362 SQ. FT. 615 SQ. FT. SECOND FLOOR:

TOTAL: 2,977 SQ. FT.



**OPTION 1: UN-FINISHED BASEMENT** 

# **BENSON XL** FRONT ENTRY VERSION



\*THE DRAWING(S) ON THIS PAGE ARE A GRAPHICAL REPRESENTATION DNLY. PILEASE CONSULT YOUR AGENT FOR SPECIFIC INFORMATION REPARAING THIS FLOOR PLAN. THE DESIGN OF THE FLOOR PLAN REPRESENTED IS SUBJECT TO CHANGE WITHOUT NOTICE.

#### **ELECTRICAL LEGEND** CEILING LIGHT FIXTURE

Ä WALL LIGHT FIXTURE

0 7" LED DISK

0 10" LED DISK

**₽** FLOOD LIGHT FIXTURE

DUPLEX FLOOR OUTLET

TELEPHONE

TELEVISION

SWITCH

3-WAY SWITCH MOTION SENSOR SWITCH

EXHAUST FAN

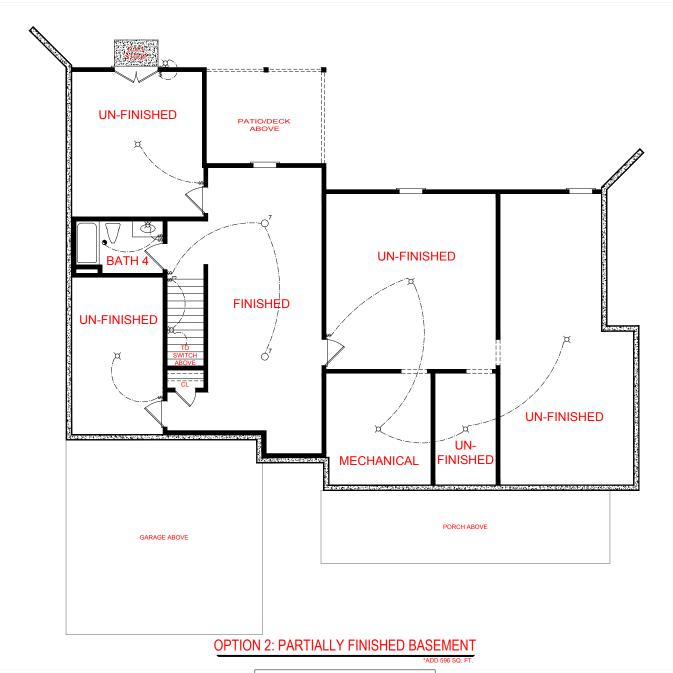
EXHAUST FAN/LIGHT

SCONCE LIGHT FIXTURE

#### SQUARE FOOTAGE:

FIRST FLOOR: 2,362 SQ. FT. SECOND FLOOR: 615 SQ. FT.

TOTAL: 2,977 SQ. FT.



#### **ELECTRICAL LEGEND**

XX CEILING LIGHT FIXTURE

WALL LIGHT FIXTURE 0 7" LED DISK

010 10" LED DISK

FLOOD LIGHT FIXTURE

**₽** DUPLEX FLOOR OUTLET

TELEPHONE

TELEVISION

SWITCH

3-WAY SWITCH

MOTION SENSOR SWITCH EXHAUST FAN

EXHAUST FAN/LIGHT

SCONCE LIGHT FIXTURE

**BENSON XL** 

FRONT ENTRY VERSION



'THE DRAWING(S) ON THIS PAGE ARE A GRAPHICAL REPRESENTATION ONLY. PLEASE CONSULT YOUR AGENT FOR SPECIFIC INFORMATION REGARDING THIS FLOOR PLAN. THE DESIGN OF THE FLOOR PLAN REPRESENTED IS SUBJECT TO CHANGE WITHOUT NOTICE.

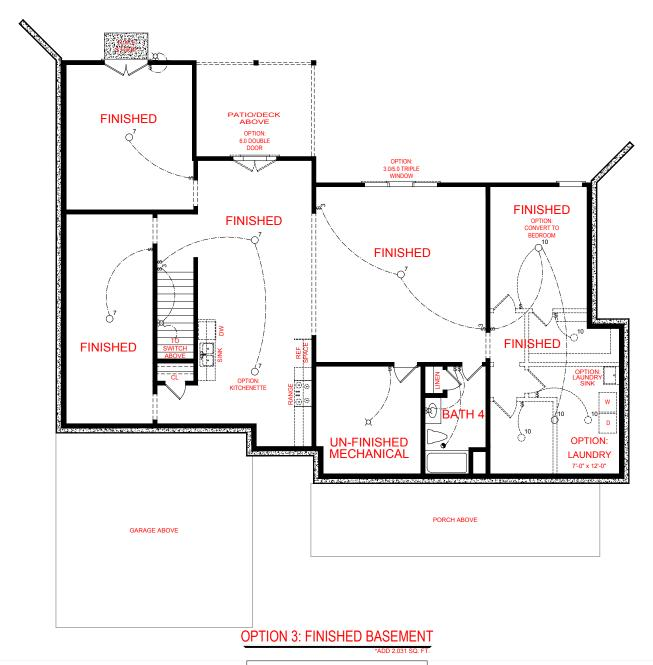
#### SQUARE FOOTAGE:

FIRST FLOOR: SECOND FLOOR:

2,362 SQ. FT. 615 SQ. FT.

TOTAL:

2.977 SQ. FT.



# SQUARE FOOTAGE:

**ELECTRICAL LEGEND** 

CEILING LIGHT FIXTURE

WALL LIGHT FIXTURE

FLOOD LIGHT FIXTURE DUPLEX FLOOR OUTLET TELEPHONE

7" LED DISK

10" LED DISK

TELEVISION SWITCH 3-WAY SWITCH MOTION SENSOR SWITCH EXHAUST FAN

XX

0

 $\bigcirc^{10}$ 

**₽** 

◁

FIRST FLOOR: 2,362 SQ. FT. SECOND FLOOR: 615 SQ. FT.

- EXHAUST FAN/LIGHT

SCONCE LIGHT FIXTURE

TOTAL:

2,977 SQ. FT.

**BENSON XL** 

FRONT ENTRY VERSION

JEFF LINDSEY COMMUNITIES
Live your dream.

\*THE DRAWING(S) ON THIS PAGE ARE A GRAPHICAL REPRESENTATION ONLY. PLEASE CONSULT YOUR AGENT FOR SPECIFIC INFORMATION REGARDING THIS FLOOR PLAN. THE DESIGN OF THE FLOOR PLAN REPRESENTED IS SUBJECT TO CHANGE WITHOUT NOTICE.

