

FRONT ELEVATION - A VERSION

**BENSON XL** 

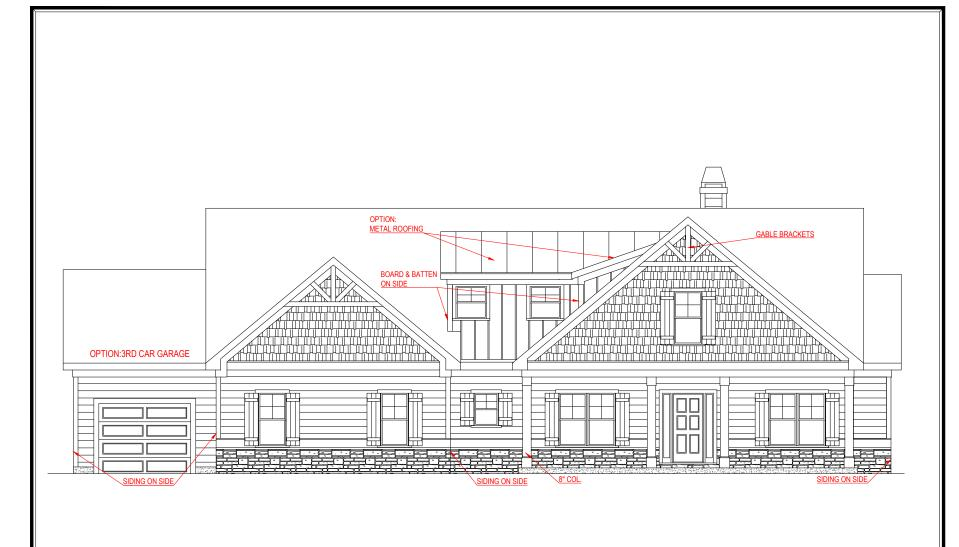
SIDE ENTRY VERSION



"THE DRAWING(S) ON THIS PAGE ARE A GRAPHICAL REPRESENTATION ONLY. PLEASE CONSULT YOUR AGENT FOR SPECIFIC INFORMATION REPARAINING THIS FLOOR PLAN. THE DESIGN OF THE FLOOR PLAN REPRESENTED IS SUBJECT TO CHANGE WITHOUT MOTICE.

# SQUARE FOOTAGE:

FIRST FLOOR: 2,362 SQ. FT. SECOND FLOOR: 615 SQ. FT. TOTAL: 2,977 SQ. FT.



FRONT ELEVATION - B VERSION

**BENSON XL** 

SIDE ENTRY VERSION



THE DRAWING(S) ON THIS PAGE ARE A GRAPHICAL REPRESENTATION ONLY. PLEASE CONSULT YOUR AGENT FOR SPECIFIC INFORMATION REPRESENTED IS SUBJECT TO CHANGE WITHOUT WOTHER.

### SQUARE FOOTAGE:

FIRST FLOOR: SECOND FLOOR: 615 SQ. FT. TOTAL: 2,977 SQ. FT.



FRONT ELEVATION - C VERSION

**BENSON XL** 

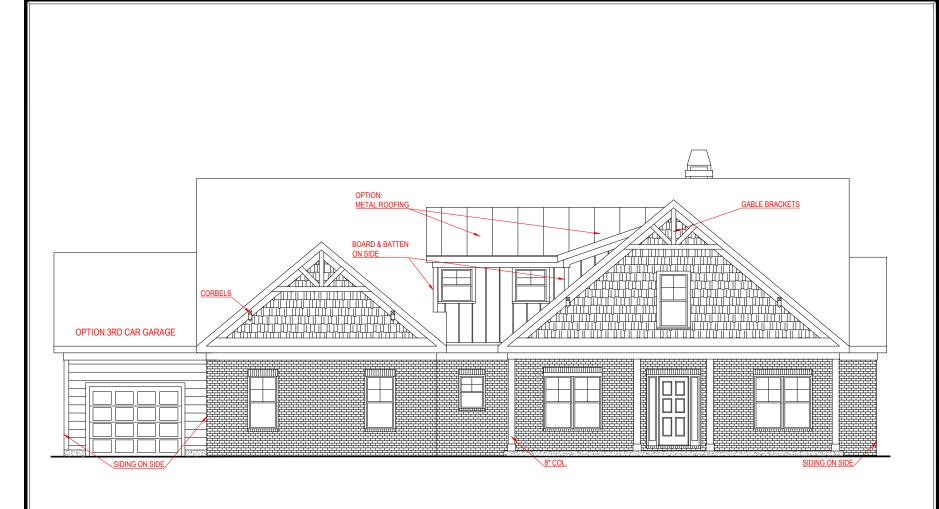
SIDE ENTRY VERSION



'THE DRAWING(S) ON THIS PAGE ARE A GRAPHICAL REPRESENTATION ONLY. PLEASE CONSULT YOUR AGENT FOR SPECIFIC INFORMATION REGARDING THIS FLOOR PLAN. THE DESIGN OF THE FLOOR PLAN REPRESENTED IS SUBJECT TO CHANGE WITHOUT NOTICE.

### SQUARE FOOTAGE:

FIRST FLOOR: 2,362 SQ. FT. SECOND FLOOR: 615 SQ. FT. TOTAL: 2,977 SQ. FT.



FRONT ELEVATION - D VERSION

**BENSON XL** 

SIDE ENTRY VERSION

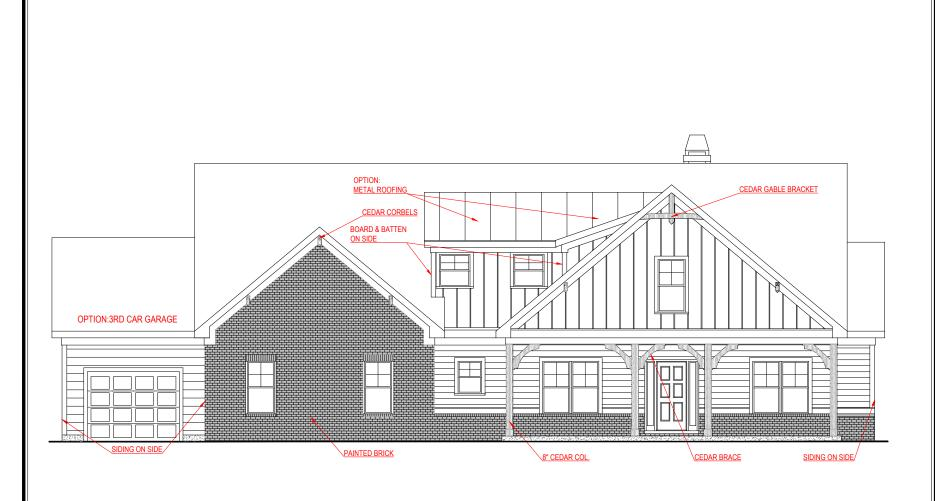


'THE DRAWING(S) ON THIS PAGE ARE A GRAPHICAL REPRESENTATION ONLY. PLEASE CONSULT YOUR AGENT FOR SPECIFIC INFORMATION REGARDING THIS FLOOR PLAN. THE DESIGN OF THE FLOOR PLAN REPRESENTED IS SUBJECT TO CHANGE WITHOUT NOTICE.

### SQUARE FOOTAGE:

FIRST FLOOR: 2,362 SQ. FT. SECOND FLOOR: 615 SQ. FT.

TOTAL: 2,977 SQ. FT.



FRONT ELEVATION - F VERSION

**BENSON XL** 

SIDE ENTRY VERSION

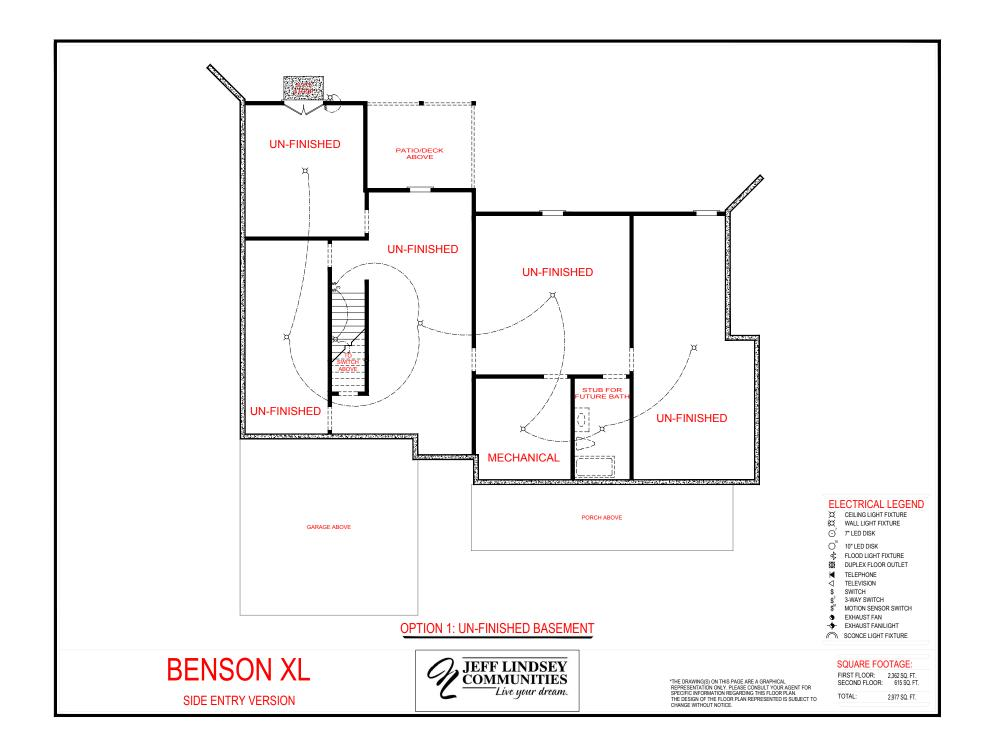


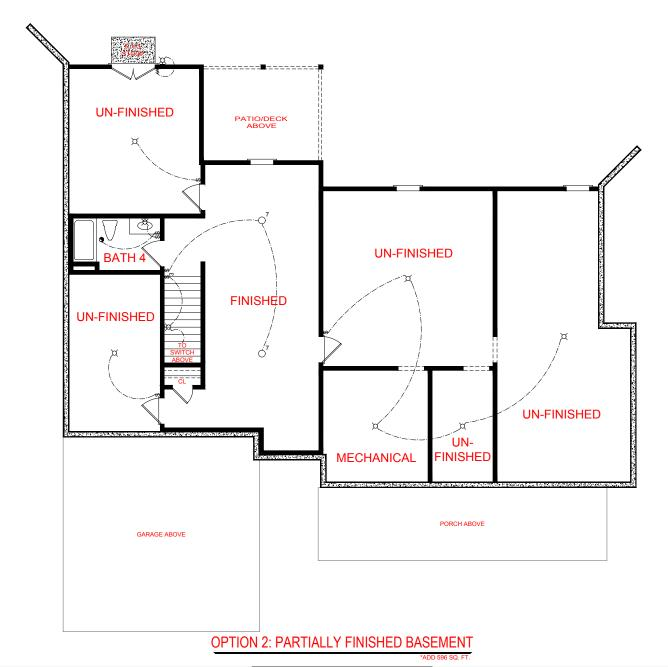
"THE DRAWING(S) ON THIS PAGE ARE A GRAPHICAL REPRESENTATION ONLY. PLEASE CONSULT YOUR AGENT FOR SPECIFIC INFORMATION REGARDING THIS FLOOR PLAN. THE DESIGN OF THE FLOOR PLAN REPRESENTED IS SUBJECT TO CHANGE WITHOUT NOTICE.

## SQUARE FOOTAGE:

FIRST FLOOR: 2,362 SQ. FT. 615 SQ. FT. SECOND FLOOR:

TOTAL: 2,977 SQ. FT.





### **ELECTRICAL LEGEND**

XX CEILING LIGHT FIXTURE

WALL LIGHT FIXTURE  $\odot$ 

7" LED DISK

 $\bigcirc^{10}$ 10" LED DISK

FLOOD LIGHT FIXTURE

\$ ₩ DUPLEX FLOOR OUTLET

TELEPHONE

TELEVISION

SWITCH

3-WAY SWITCH

MOTION SENSOR SWITCH

EXHAUST FAN

EXHAUST FAN/LIGHT

SCONCE LIGHT FIXTURE

**BENSON XL** 

SIDE ENTRY VERSION



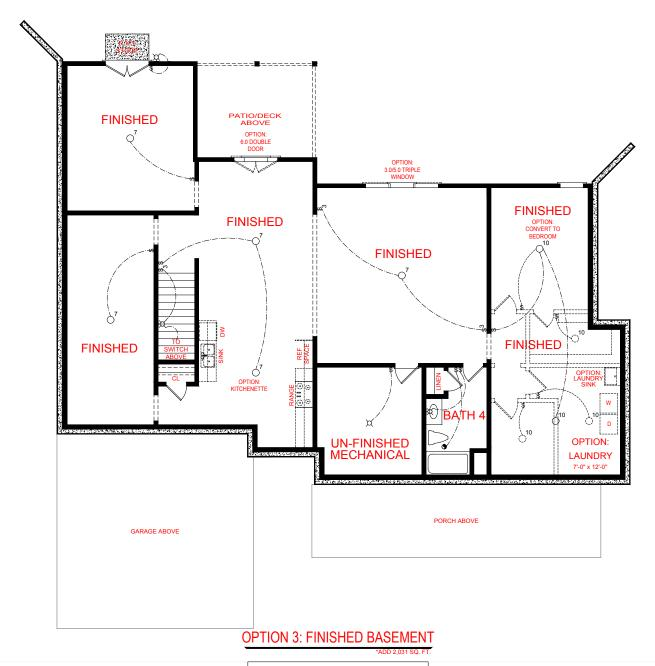
'THE DRAWING(S) ON THIS PAGE ARE A GRAPHICAL REPRESENTATION DNLY. PLEASE CONSULT YOUR AGENT FOR SPECIFIC INFORMATION REGARDING THIS FLOOR PLAN. THE DESIGN OF THE FLOOR PLAN REPRESENTED IS SUBJECT TO CHANGE WITHOUT NOTICE.

### SQUARE FOOTAGE:

FIRST FLOOR: SECOND FLOOR:

2,362 SQ. FT. 615 SQ. FT.

TOTAL: 2,977 SQ. FT.



### SQUARE FOOTAGE:

**ELECTRICAL LEGEND** 

CEILING LIGHT FIXTURE

WALL LIGHT FIXTURE

FLOOD LIGHT FIXTURE DUPLEX FLOOR OUTLET TELEPHONE

7" LED DISK

10" LED DISK

TELEVISION SWITCH 3-WAY SWITCH MOTION SENSOR SWITCH EXHAUST FAN

XX

0

 $\bigcirc^{10}$ 

**₽** 

◁

FIRST FLOOR: 2,362 SQ. FT. SECOND FLOOR: 615 SQ. FT.

- EXHAUST FAN/LIGHT

SCONCE LIGHT FIXTURE

TOTAL: 2,977 SQ. FT.

**BENSON XL** 

SIDE ENTRY VERSION



"THE DRAWING(S) ON THIS PAGE ARE A GRAPHICAL REPRESENTATION ONLY. PLEASE CONSULT YOUR AGENT FOR SPECIFIC INFORMATION REGARDING THIS FLOOR PLAN. THE DESIGN OF THE FLOOR PLAN REPRESENTED IS SUBJECT TO CHANGE WITHOUT NOTICE.

