



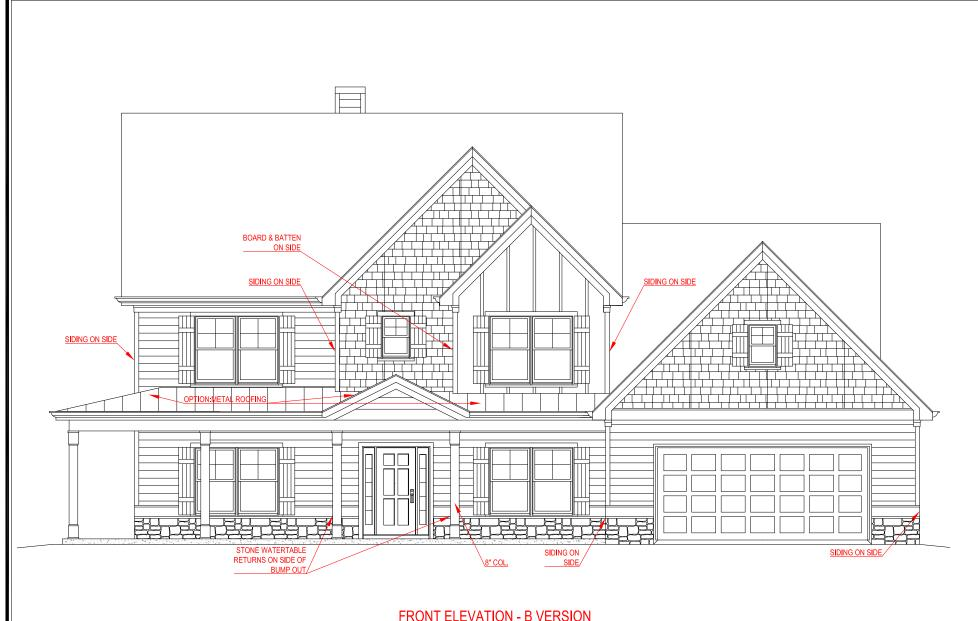
FRONT ENTRY VERSION



SQUARE FOOTAGE:

FIRST FLOOR: 2,065 SQ. FT. SECOND FLOOR: 1,015 SQ. FT. TOTAL: 3,080 SQ. FT.

*THE DRAWING(S) ON THIS PAGE ARE A GRAPHICAL REPRESENTATION ONLY. PLEASE CONSULT YOUR AGENT FOR SPECIFIC INFORMATION REGARDING THIS FLOOR PLAN. THE DESIGN OF THE FLOOR PLAN REPRESENTED IS SUBJECT TO CHANGE WITHOUT NOTICE.



FRONT ELEVATION - B VERSION

PALMER

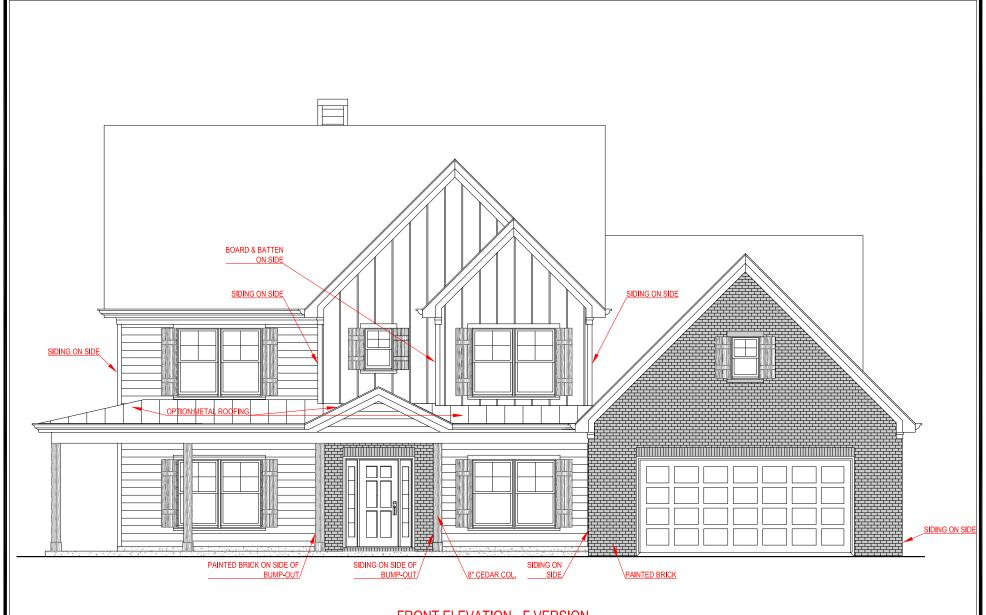
FRONT ENTRY VERSION



SQUARE FOOTAGE:

FIRST FLOOR: SECOND FLOOR: 2,065 SQ. FT. 1,015 SQ. FT. TOTAL: 3,080 SQ. FT.

*THE DRAWING(S) ON THIS PAGE ARE A GRAPHICAL REPRESENTATION ONLY. PLEASE CONSULT YOUR AGENT FOR SPECIFIC INFORMATION REGARDING THIS FLOOR PLAN. THE DESIGN OF THE FLOOR PLAN REPRESENTED IS SUBJECT TO CHANGE WITHOUT NOTICE.



FRONT ELEVATION - F VERSION

PALMER

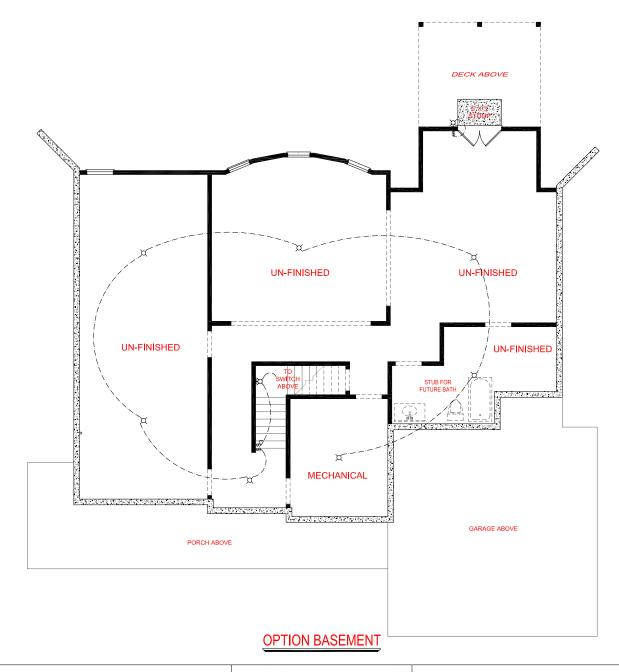
FRONT ENTRY VERSION



SQUARE FOOTAGE:

FIRST FLOOR: SECOND FLOOR: 2,065 SQ. FT. 1,015 SQ. FT. TOTAL: 3,080 SQ. FT.

*THE DRAWING(S) ON THIS PAGE ARE A GRAPHICAL REPRESENTATION ONLY. PLEASE CONSULT YOUR AGENT FOR SPECIFIC INFORMATION REGARDING THIS FLOOR PLAN. THE DESIGN OF THE FLOOR PLAN REPRESENTED IS SUBJECT TO CHANGE WITHOUT NOTICE.



ELECTRICAL LEGEND

CEILING LIGHT FIXTURE

WALL LIGHT FIXTURE

 \odot

7" LED DISK

010 10" LED DISK

\$ @ FLOOD LIGHT FIXTURE

DUPLEX FLOOR OUTLET

TELEPHONE

TELEVISION

SWITCH

3-WAY SWITCH

MOTION SENSOR SWITCH

EXHAUST FAN

- EXHAUST FAN/LIGHT

SCONCE LIGHT FIXTURE

PALMER

FRONT ENTRY VERSION

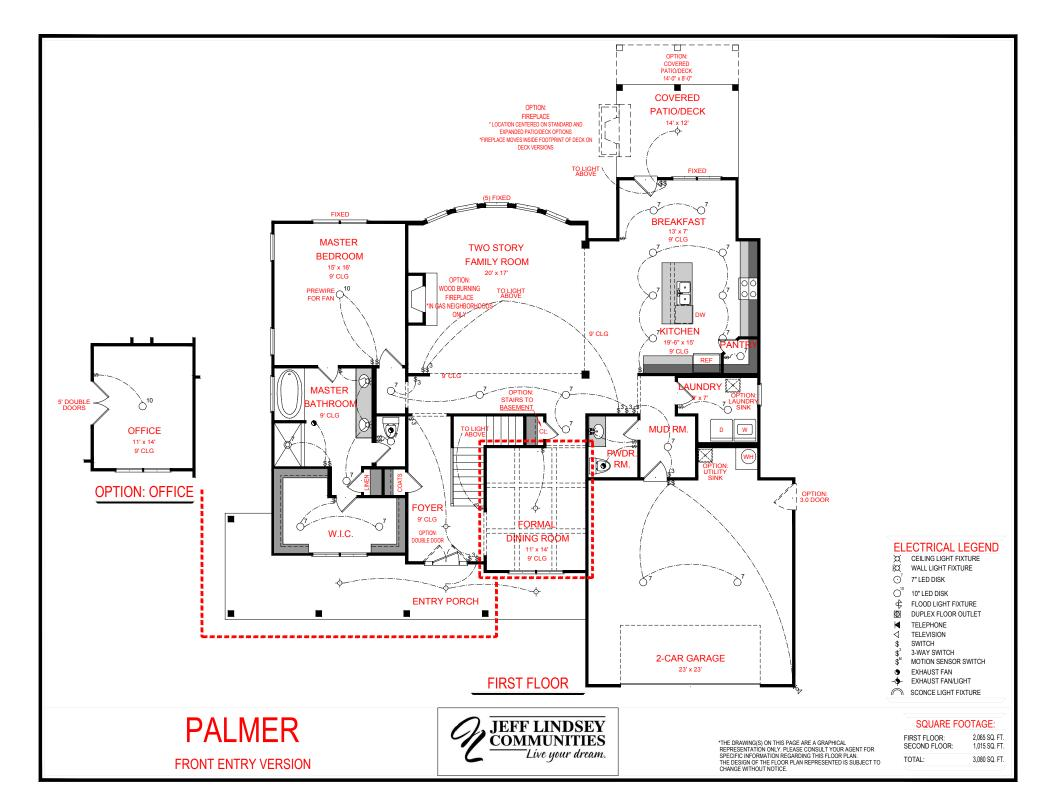


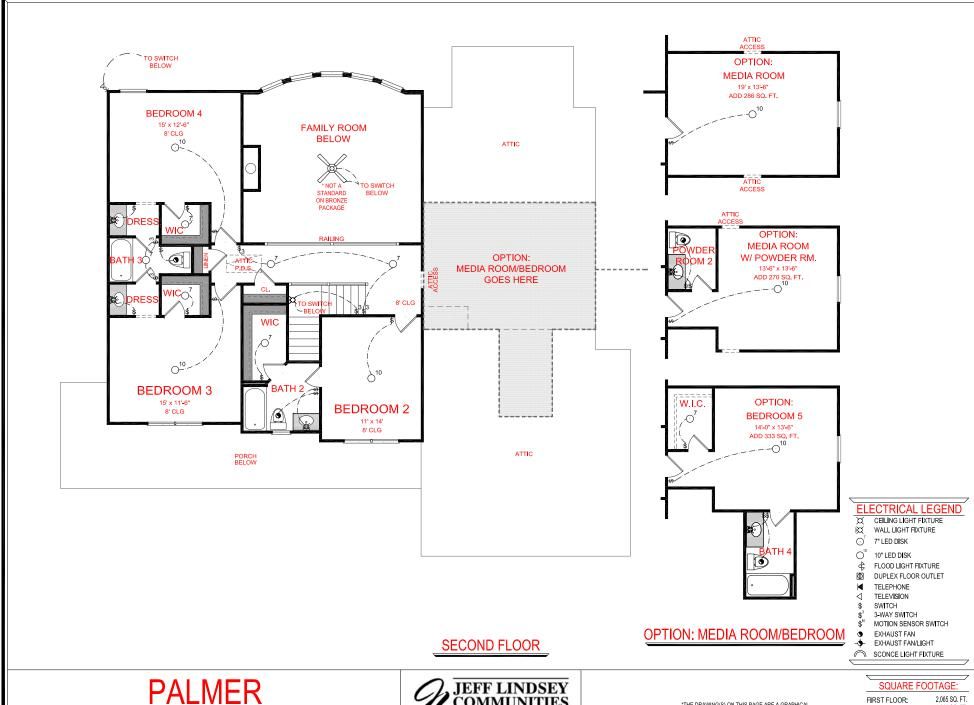
*THE DRAWING(S) ON THIS PAGE ARE A GRAPHICAL REPRESENTATION ONLY. PLEASE CONSULT YOUR AGENT FOR SPECIFIC INFORMATION REGARDING THIS FLOOR PLAN. THE DESIGN OF THE FLOOR PLAN REPRESENTED IS SUBJECT TO CHANGE WITHOUT NOTICE.

SQUARE FOOTAGE:

FIRST FLOOR: SECOND FLOOR: 2,065 SQ. FT. 1,015 SQ. FT.

TOTAL: 3,080 SQ. FT.





FRONT ENTRY VERSION



*THE DRAWING(S) ON THIS PAGE ARE A GRAPHICAL REPRESENTATION ONLY. PLEASE CONSULT YOUR AGENT FOR SPECIFIC INFORMATION REGARDING THIS FLOOR PLAN. THE DESIGN OF THE FLOOR PLAN REPRESENTED IS SUBJECT TO CHANGE WITHOUT NOTICE.

FIRST FLOOR: SECOND FLOOR: 1,015 SQ. FT.

TOTAL: 3,080 SQ. FT.