

### FRONT ELEVATION - A VERSION

# PALMER FH

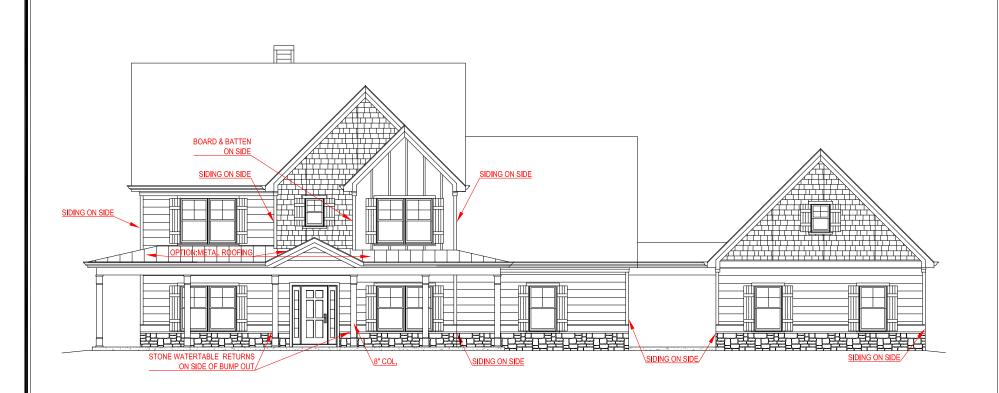
SIDE ENTRY VERSION



## SQUARE FOOTAGE:

FIRST FLOOR: 2,091 SQ. FT. SECOND FLOOR: 1,015 SQ. FT. TOTAL: 3,106 SQ. FT.

\*THE DRAWING(S) ON THIS PAGE ARE A GRAPHICAL REPRESENTATION ONLY. PLEASE CONSULT YOUR AGENT FOR SPECIFIC INFORMATION REGARDING THIS FLOOR PLAN. THE DESIGN OF THE FLOOR PLAN REPRESENTED IS SUBJECT TO CHANGE WITHOUT NOTICE.



### FRONT ELEVATION - B VERSION

# PALMER FH

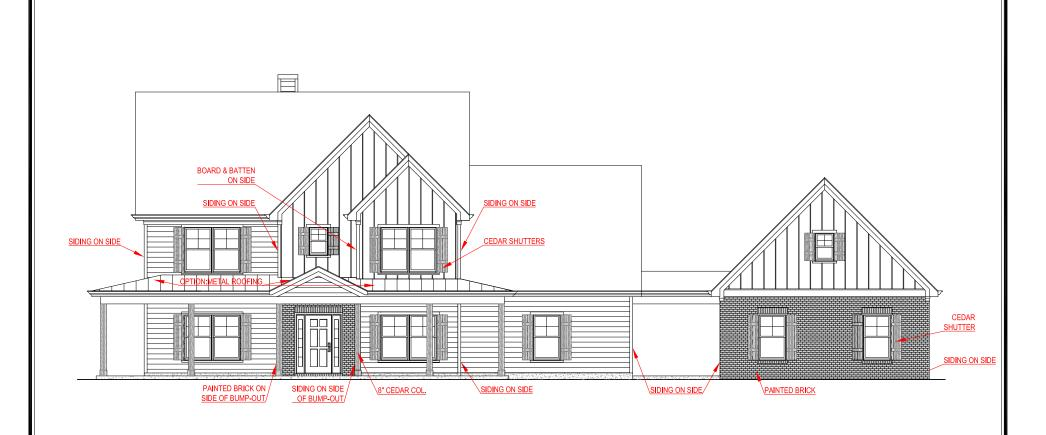
SIDE ENTRY VERSION



### SQUARE FOOTAGE:

FIRST FLOOR: 2,091 SQ. FT. SECOND FLOOR: 1,015 SQ. FT. TOTAL: 3,106 SQ. FT.

\*THE DRAWING(S) ON THIS PAGE ARE A GRAPHICAL REPRESENTATION ONLY. PLEASE CONSULT YOUR AGENT FOR SPECIFIC INFORMATION REGARDING THIS FLOOR PLAN. THE DESIGN OF THE FLOOR PLAN REPRESENTED IS SUBJECT TO CHANGE WITHOUT NOTICE.



### FRONT ELEVATION - F VERSION

# PALMER FH

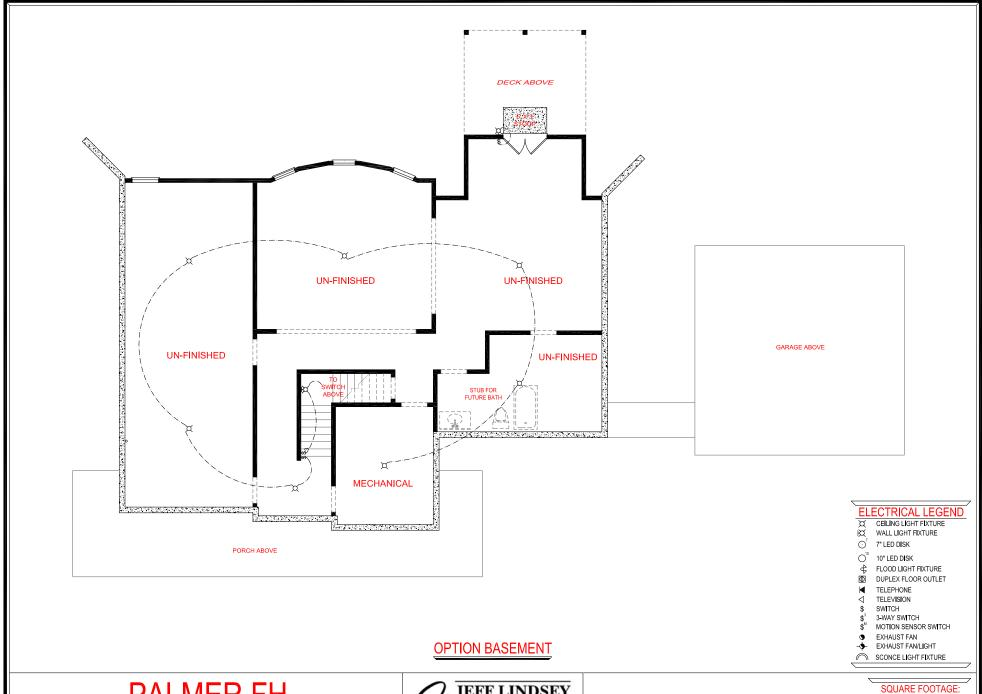
SIDE ENTRY VERSION



## SQUARE FOOTAGE:

\*THE DRAWING(S) ON THIS PAGE ARE A GRAPHICAL REPRESENTATION ONLY, PLEASE CONSULT YOUR AGENT FOR SECOND FLOC SPECIFIC INFORMATION TO READ THE THE PROPERTY OF THE FLOOR PLAN REPRESENTED IS SUBJECT TO CHANGE WITHOUT NOTICE.

FIRST FLOOR: 2,091 SQ. FT. SECOND FLOOR: 1,015 SQ. FT. TOTAL: 3,106 SQ. FT.



# PALMER FH

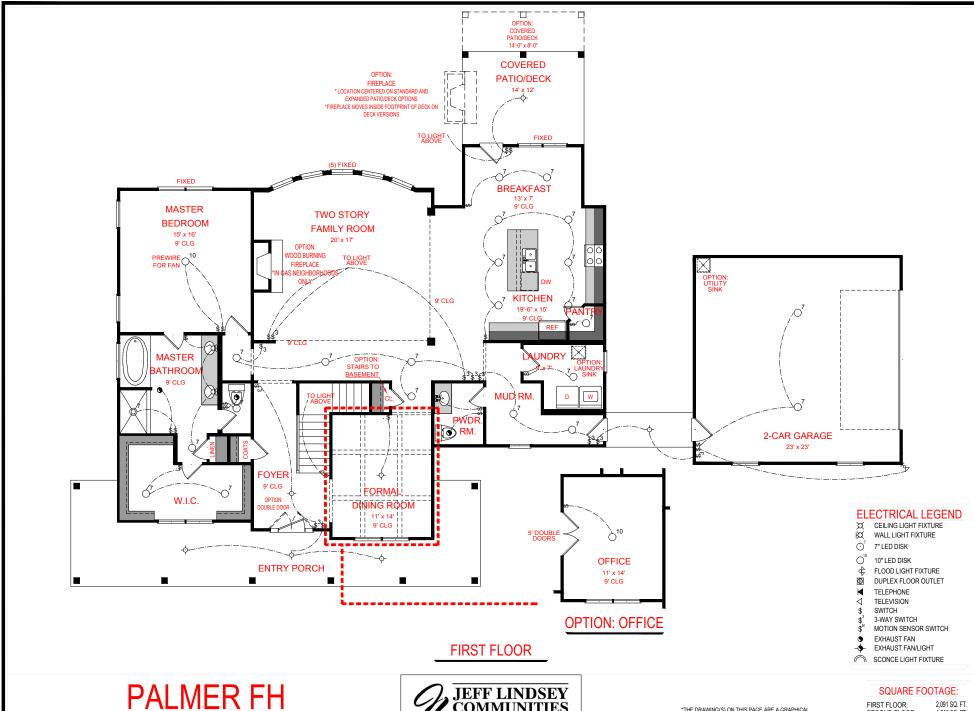
SIDE ENTRY VERSION



\*THE DRAWING(S) ON THIS PAGE ARE A GRAPHICAL REPRESENTATION ONLY. PLEASE CONSULT YOUR AGENT FOR SPECIFIC INFORMATION REGARDING THIS FLOOR PLAN. THE DESIGN OF THE FLOOR PLAN REPRESENTED IS SUBJECT TO CHANGE WITHOUT NOTICE.

FIRST FLOOR: SECOND FLOOR: 2,091 SQ. FT. 1,015 SQ. FT.

TOTAL: 3,106 SQ. FT.



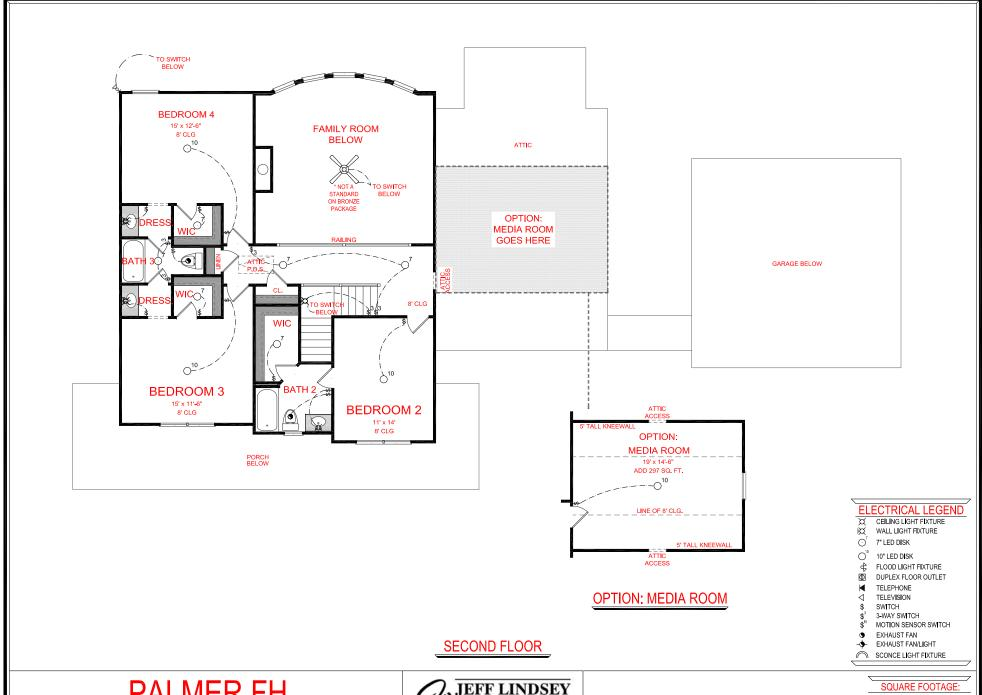
SIDE ENTRY VERSION



"THE DRAWING(S) ON THIS PAGE ARE A GRAPHICAL REPRESENTATION ONLY. PLEASE CONSULT YOUR AGENT FOR SPECIFIC INFORMATION REGARDING THIS FLOOR PLAN. THE DESIGN OF THE FLOOR PLAN REPRESENTED IS SUBJECT TO CHANGE WITHOUT NOTICE.

FIRST FLOOR: SECOND FLOOR: 1,015 SQ. FT. TOTAL:

3.106 SQ. FT.



PALMER FH

SIDE ENTRY VERSION



\*THE DRAWING(S) ON THIS PAGE ARE A GRAPHICAL REPRESENTATION ONLY. PLEASE CONSULT YOUR AGENT FOR SPECIFIC INFORMATION REGARDING THIS FLOOR PLAN. THE DESIGN OF THE FLOOR PLAN REPRESENTED IS SUBJECT TO CHANGE WITHOUT NOTICE.

FIRST FLOOR: SECOND FLOOR: 2,091 SQ. FT. 1,015 SQ. FT.

TOTAL: 3,106 SQ. FT.