

FRONT ELEVATION - A VERSION

STERLING



 SQUARE FOOTAGE:

 FIRST FLOOR:
 2,124 SQ. FT.

 SECOND FLOOR:
 2,224 SQ. FT.

 THIRD FLOOR:
 9,43 SQ. FT.

 TATAL
 5,291 SQ. FT.
 *THE DRAWING(S) ON THIS PAGE ARE A GRAPHICAL REPRESENTATION DMLY. PILEASE CONSULT YOUR AGENT FOR SPECIFIC INFORMATION REPARAINING THIS FLOOR PLAN. THE DESIGN OF THE FLOOR PLAN REPRESENTED IS SUBJECT TO CHANGE WITHOUT NOTICE. TOTAL: 5,291 SQ. FT.



FRONT ELEVATION - F VERSION

STERLING



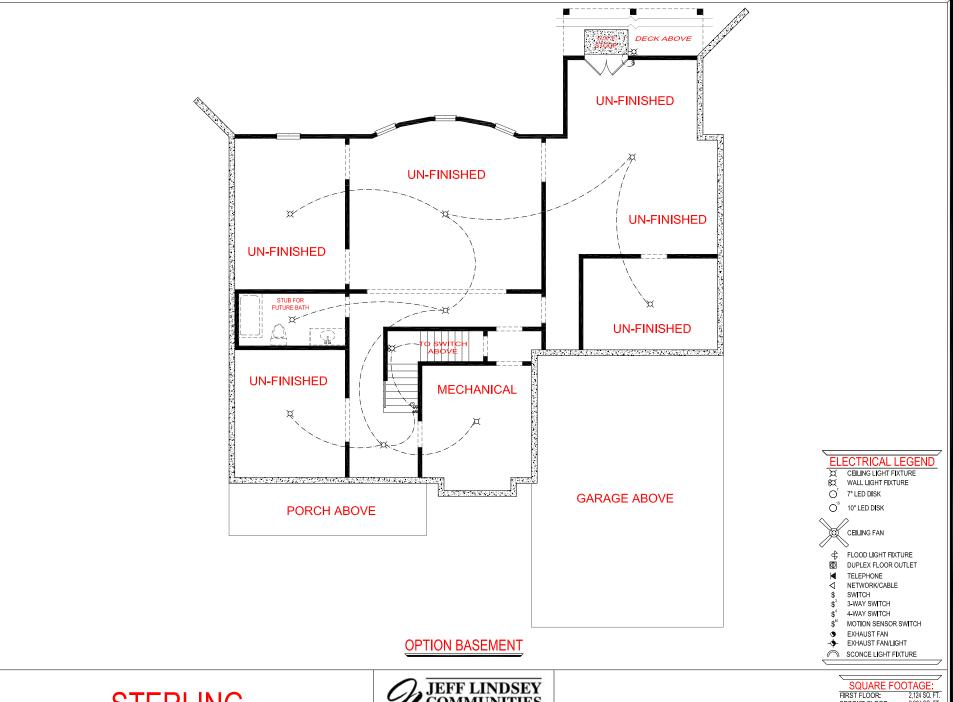
 SQUARE FOOTAGE:

 FIRST FLOOR:
 2,124 SQ. FT.

 SECOND FLOOR:
 2,224 SQ. FT.

 THIRD FLOOR:
 9,43 SQ. FT.

 TATAL
 5,291 SQ. FT.
 TOTAL: 5,291 SQ. FT.

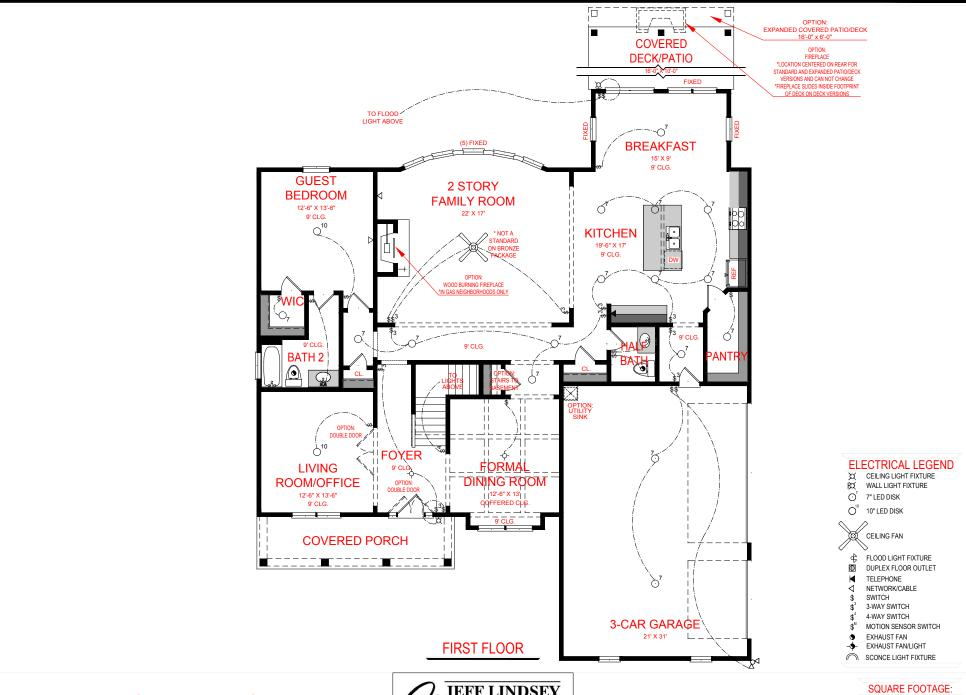


STERLING



*THE DRAWING(S) ON THIS PAGE ARE A GRAPHICAL REPRESENTATION ONLY. PLEASE CONSULT YOUR AGENT FOR SPECIFIC INFORMATION REGARDING THIS FLOOR PLAN. THE DESIGN OF THE FLOOR PLAN REPRESENTED IS SUBJECT TO CHANGE WITHOUT NOTICE.

SQUARE FOOTAGE: FIRST FLOOR: 2,124 SO. FT. SECOND FLOOR: 2,224 SO. FT. THIRD FLOOR: 943 SO. FT. TOTAL: 5,291 SQ. FT.

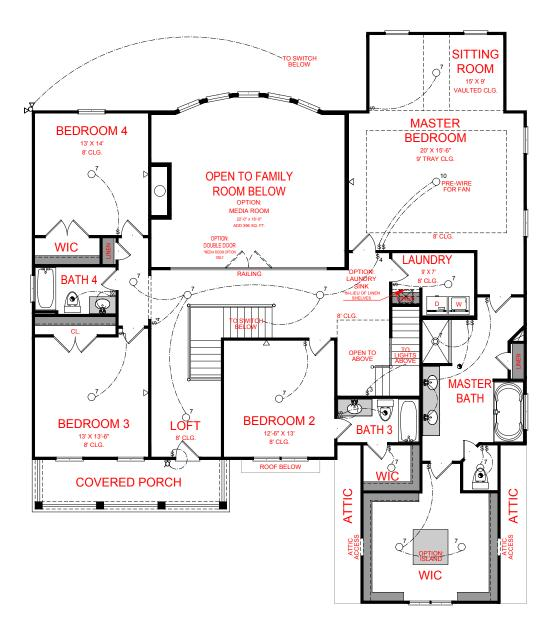


STERLING



"THE DRAWING(S) ON THIS PAGE ARE A GRAPHICAL REPRESENTATION ONLY. PLEASE CONSULT YOUR AGENT FOR SPECIFIC INFORMATION REGARDING THIS FLOOR PLAN. THE DESIGN OF THE FLOOR PLAN REPRESENTED IS SUBJECT TO CHANGE WITHOUT NOTICE.

NOL.
124 SQ. FT.
224 SQ. FT.
943 SQ. FT.
291 SQ. FT.



SECOND FLOOR

STERLING



ELECTRICAL LEGEND

CEILING LIGHT FIXTURE

Ä WALL LIGHT FIXTURE

0 7" LED DISK

010 10" LED DISK



FLOOD LIGHT FIXTURE

DUPLEX FLOOR OUTLET DUPLEX FLOOR OUTLET

TELEPHONE

۵ NETWORK/CABLE

SWITCH

3-WAY SWITCH

4-WAY SWITCH

MOTION SENSOR SWITCH

EXHAUST FAN

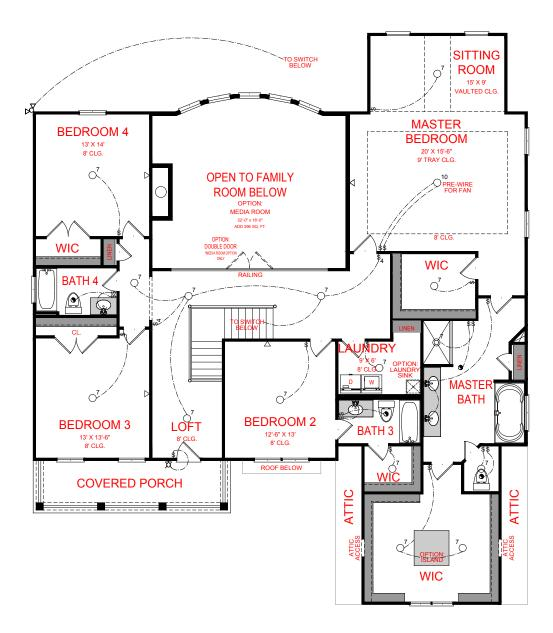
EXHAUST FAN/LIGHT -�-

SCONCE LIGHT FIXTURE

"THE DRAWING(S) ON THIS PAGE ARE A GRAPHICAL REPRESENTATION ONLY. PLEASE CONSULT YOUR AGENT FOR SPECIFIC INFORMATION REGARDING THIS FLOOR PLAN. THE DESIGN OF THE FLOOR PLAN REPRESENTED IS SUBJECT TO CHANGE WITHOUT NOTICE.

SQUARE FOOTAGE:

2,124 SQ. FT. 2,224 SQ. FT. FIRST FLOOR: SECOND FLOOR: THIRD FLOOR: 943 SQ. FT. TOTAL: 5,291 SQ. FT.



SECOND FLOOR

STERLING



ELECTRICAL LEGEND

CEILING LIGHT FIXTURE

Ä WALL LIGHT FIXTURE

0 7" LED DISK

010 10" LED DISK



FLOOD LIGHT FIXTURE

DUPLEX FLOOR OUTLET DUPLEX FLOOR OUTLET

TELEPHONE

NETWORK/CABLE

۵ SWITCH

3-WAY SWITCH

4-WAY SWITCH

MOTION SENSOR SWITCH

EXHAUST FAN

TOTAL:

EXHAUST FAN/LIGHT -�-

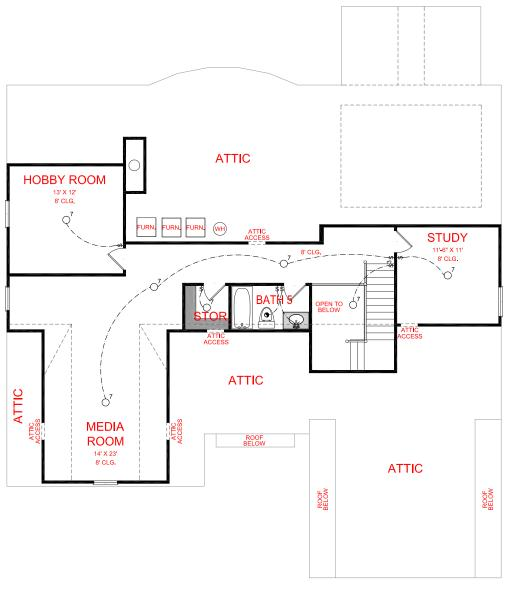
SCONCE LIGHT FIXTURE

SQUARE FOOTAGE:

5,291 SQ. FT.

2,124 SQ. FT. 2,224 SQ. FT. FIRST FLOOR: SECOND FLOOR: THIRD FLOOR: 943 SQ. FT.

"THE DRAWING(S) ON THIS PAGE ARE A GRAPHICAL REPRESENTATION ONLY. PLEASE CONSULT YOUR AGENT FOR SPECIFIC INFORMATION REGARDING THIS FLOOR PLAN. THE DESIGN OF THE FLOOR PLAN REPRESENTED IS SUBJECT TO CHANGE WITHOUT NOTICE.



THIRD FLOOR

ELECTRICAL LEGEND CEILING LIGHT FIXTURE WALL LIGHT FIXTURE

0 7" LED DISK

O¹⁰ 10" LED DISK



FLOOD LIGHT FIXTURE
DUPLEX FLOOR OUTLET DUPLEX FLOOR OUTLET

_ **▼** TELEPHONE

NETWORK/CABLE

SWITCH 3-WAY SWITCH

4-WAY SWITCH

MOTION SENSOR SWITCH

EXHAUST FAN

EXHAUST FAN/LIGHT -�-

SCONCE LIGHT FIXTURE

STERLING



*THE DRAWING(S) ON THIS PAGE ARE A GRAPHICAL REPRESENTATION ONLY. PLEASE CONSULT YOUR AGENT FOR SPECIFIC INFORMATION REGARDING THIS FLOOR PLAN. THE DESIGN OF THE FLOOR PLAN REPRESENTED IS SUBJECT TO CHANGE WITHOUT NOTICE.

SQUARE FOOTAGE:
FIRST FLOOR: 2,124 S0. FT.
SECOND FLOOR: 2,224 S0. FT.
THIRD FLOOR: 943 S0. FT. TOTAL: 5,291 SQ. FT.