

FRONT ELEVATION- A VERSION



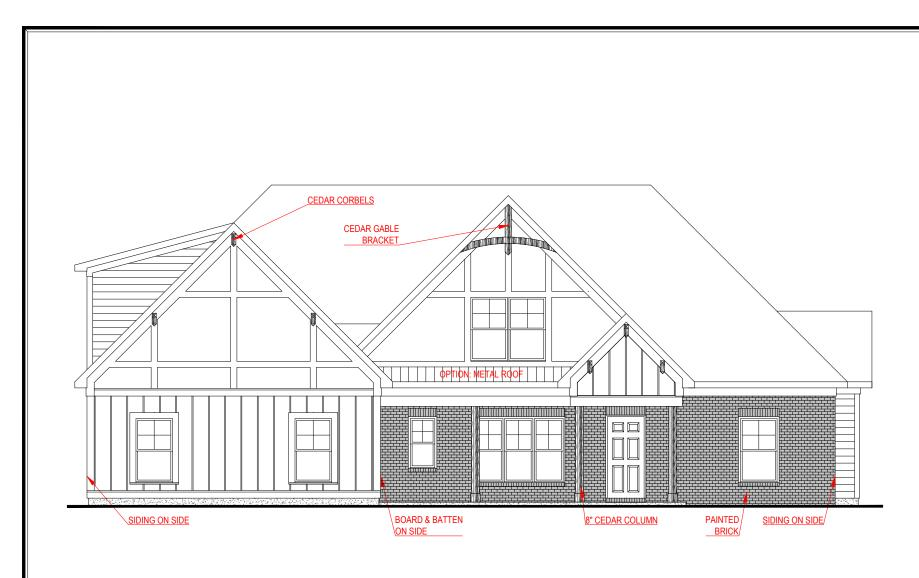
90° VERSION



SQUARE FOOTAGE:

FIRST FLOOR: 2,262 SQ. FT. SECOND FLOOR: 667 SQ. FT. TOTAL: 2,929 SQ. FT. 2,929 SQ. FT.

*THE DRAWING(S) ON THIS PAGE ARE A GRAPHICAL REPRESENTATION ONLY. PLEASE CONSULT YOUR AGENT FOR SPECIFIC INFORMATION REGARDING THIS FLOOR PLAN. THE DESIGN OF THE FLOOR PLAN REPRESENTED IS SUBJECT TO CHANGE WITHOUT NOTICE.



FRONT ELEVATION- F VERSION

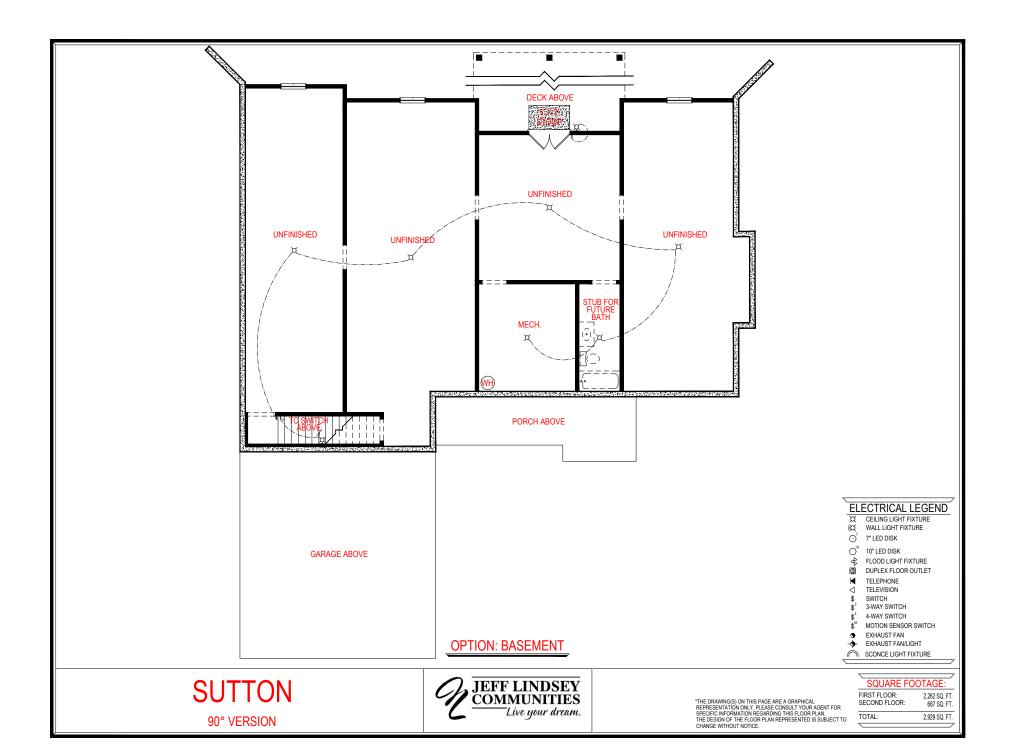


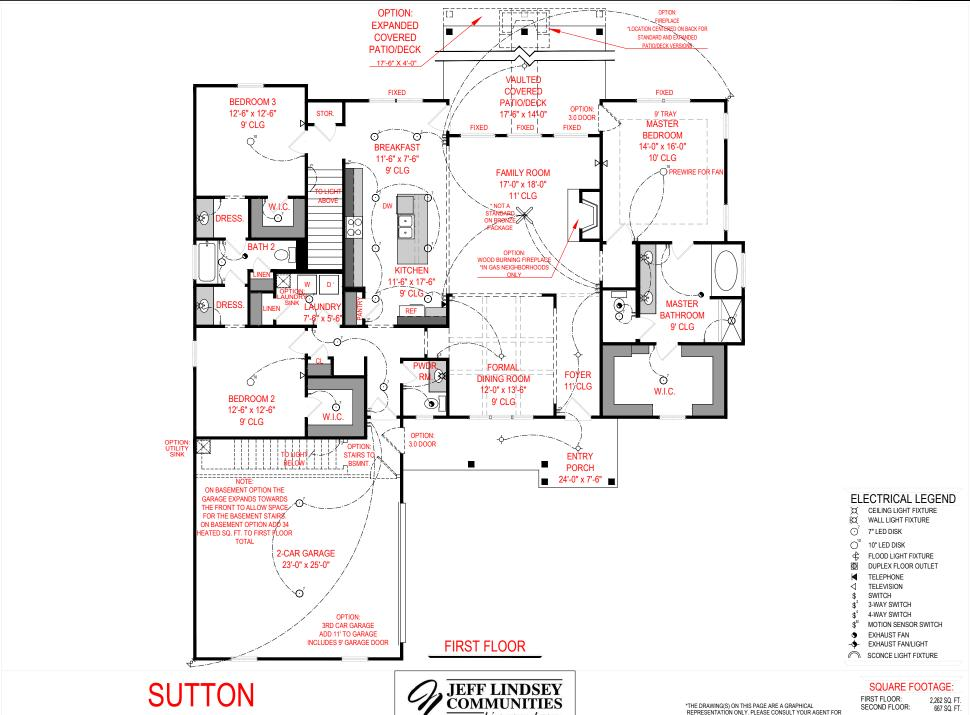
90° VERSION



*THE DRAWING(S) ON THIS PAGE ARE A GRAPHICAL REPRESENTATION ONLY. PLEASE CONSULT YOUR AGENT FOR SPECIFIC INFORMATION REGARDING THIS FLOOR PLAN. THE DESIGN OF THE FLOOR PLAN REPRESENTED IS SUBJECT TO CHANGE WITHOUT NOTICE.

SQUARE FOOTAGE:	
FIRST FLOOR: SECOND FLOOR:	2,262 SQ. FT 667 SQ. FT
TOTAL:	2,929 SQ. FT





"Live your dream.

90° VERSION

SECOND FLOOR: 667 SQ. FT. SPECIFIC INFORMATION REGARDING THIS FLOOR PLAN.
THE DESIGN OF THE FLOOR PLAN REPRESENTED IS SUBJECT TO TOTAL:

CHANGE WITHOUT NOTICE.

2.929 SQ. FT.

