

JEFF LINDSEY COMMUNITIES

Live your dream.

SQUARE FOOTAGE:

2,269

3,071

802

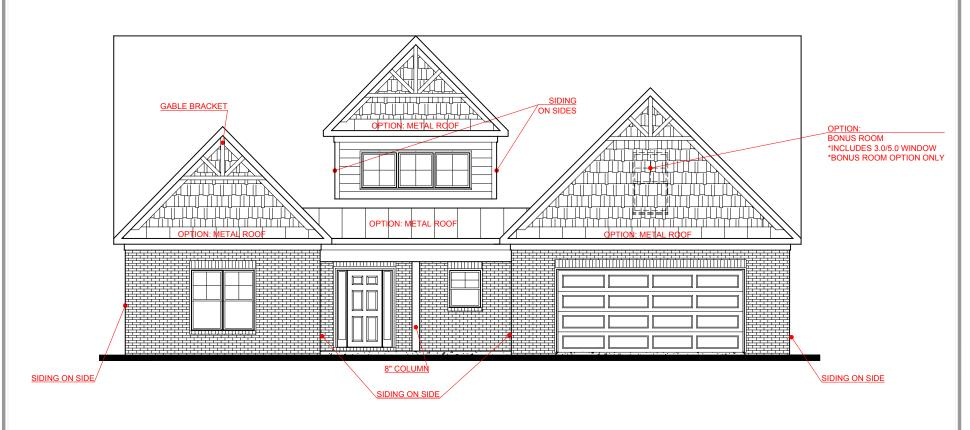
FIRST FLOOR:

TOTAL:

SECOND FLOOR:

**WINFIELD** 

FRONT ENTRY VERSION



FRONT ELEVATION- D VERSION





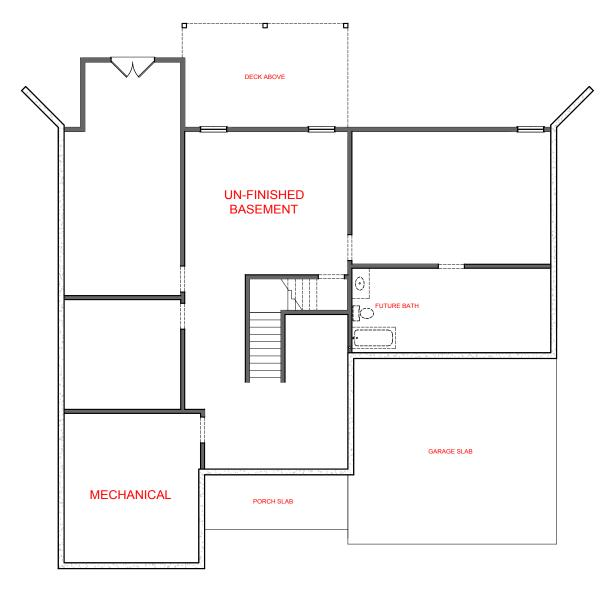
SQUARE FOOTAGE:

2,269

FIRST FLOOR: SECOND FLOOR:

ECOND FLOOR: 802 OTAL: 3,071

ONLY, PLEASE CONSULT YOUR AGENT RMATION REGARDING THIS FLOOR OF THE FLOOR PLAN REPRESENTED



**BASEMENT FLOOR PLAN** 





SQUARE FOOTAGE:

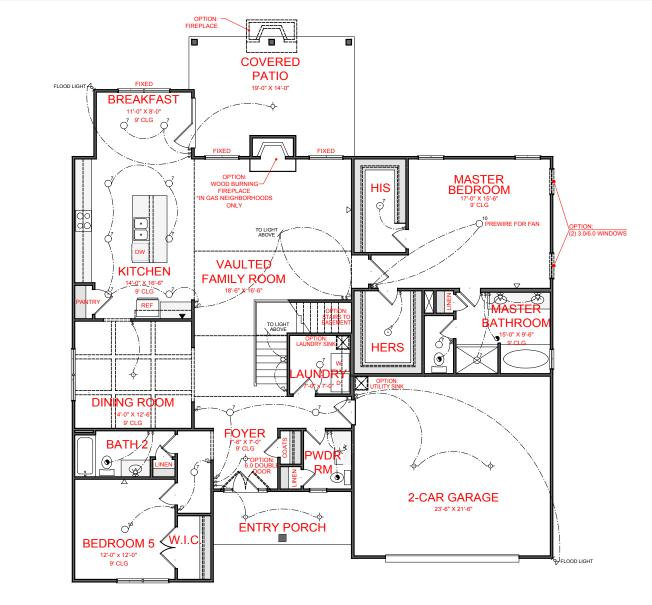
2,269

802

FIRST FLOOR: SECOND FLOOR:

TOTAL: 3,071

HE DRAWING(S) ON THIS PAGE ARE A GRAPHICAL EPRESENTATION ONLY. PLEASE CONSULT YOUR AGEN OR SPECIFIC INFORMATION REGARDING THIS FLOOR AN. THE DESIGN OF THE FLOOR PLAN REPRESENTED



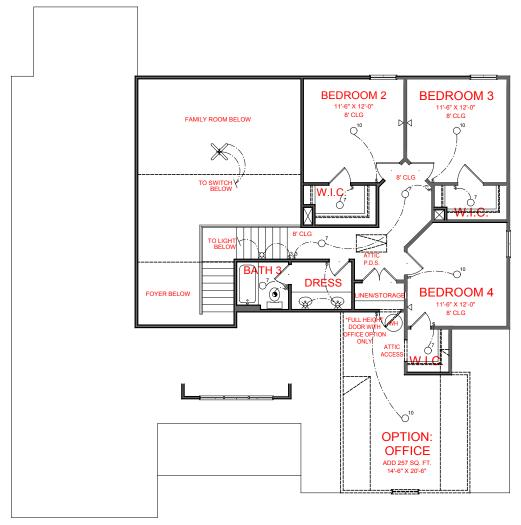
FIRST FLOOR PLAN





SQUARE FOOTAGE:

| FIRST FLOOR: 2,269 | SECOND FLOOR: 802 | ATYOUR ALENT TOTAL: 3,071 |



SECOND FLOOR PLAN- B & D VERSION





SQUARE FOOTAGE:

FIRST FLOOR:

2,269 SECOND FLOOR: 802

TOTAL: 3,071